

BIRD194 AND LAB CORRELATION

Assembled by Michael Mirmak, Intel Corp.

May 13, 2018

Legal Disclaimer

Notice: This document contains information on products in the design phase of development. The information here is subject to change without notice. Do not finalize a design with this information. Contact your local Intel sales office or your distributor to obtain the latest specification before placing your product order.

INFORMATION IN THIS DOCUMENT IS PROVIDED IN CONNECTION WITH INTEL® PRODUCTS. EXCEPT AS PROVIDED IN INTEL'S TERMS AND CONDITIONS OF SALE FOR SUCH PRODUCTS, INTEL ASSUMES NO LIABILITY WHATSOEVER, AND INTEL DISCLAIMS ANY EXPRESS OR IMPLIED WARRANTY RELATING TO SALE AND/OR USE OF INTEL PRODUCTS, INCLUDING LIABILITY OR WARRANTIES RELATING TO FITNESS FOR A PARTICULAR PURPOSE, MERCHANTABILITY, OR INFRINGEMENT OF ANY PATENT, COPYRIGHT, OR OTHER INTELLECTUAL PROPERTY RIGHT. Intel products are not intended for use in medical, life saving, or life sustaining applications. Intel may make changes to specifications, product descriptions, and plans at any time, without notice.

All products, dates, and figures are preliminary for planning purposes and are subject to change without notice.

Designers must not rely on the absence or characteristics of any features or instructions marked "reserved" or "undefined." Intel reserves these for future definition and shall have no responsibility whatsoever for conflicts or incompatibilities arising from future changes to them.

The code names Romley, Grantley, Brickland, Purley, Sandy Bridge, Ivy Bridge, Haswell, Skylake and Jordan Creek presented in this document are only for use by Intel to identify products, technologies, or services in development, that have not been made commercially available to the public, i.e., announced, launched or shipped. They are not "commercial" names for products or services and are not intended to function as trademarks.

Copies of documents which have an order number and are referenced in this document, or other Intel literature may be obtained by calling 1-800-548-4725 or by visiting Intel's website at http://www.intel.com.

Intel and the Intel logo are trademarks of Intel Corporation in the U.S. and other countries.

*Other names and brands may be claimed as the property of others.

Copyright © 2018, Intel Corporation. All Rights Reserved.



Current Definitions in BIRD194

BIRD194 defines Touchstone files to replace IBIS analog data for AMI simulations

TX and RX images from http://www.ibis.org/birds/bird194.docx

Note that S4P (4-port Touchstone) is assumed in both cases



TX Definition

RX Definition

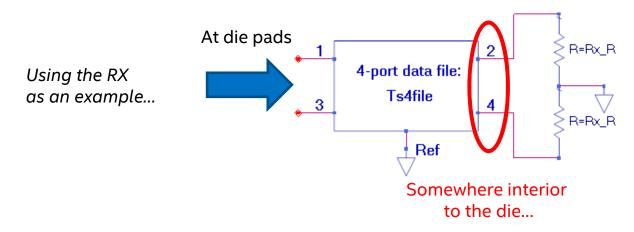
RX_R is optional and defaults to "open" TX_R is optional and defaults to 0 ohms



Issue – How to Extract from Real Silicon?

In the laboratory, assuming package de-embedding is possible, only an S2P may be available from extraction

- Probing at the pins or buffer pads should be possible
- Probing more deeply on-die may be impossible or prohibitively expensive

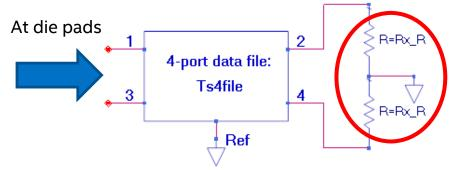




Issue – How to Extract from Real Silicon?

The only way to make the S2P into an S4P for correlation makes assumptions as to termination

- Termination may not be controllable through test modes
- Verification of termination value is part of the purpose of laboratory correlation in the first place



This becomes an S2P by setting these to a *known* value (need not be zero)and by ensuring the same reference as "Ref" and reference for extraction at ports 1 and 3



Key Questions

Should BIRD194 only support S4P files?

Can S2P files be supported in BIRD194?

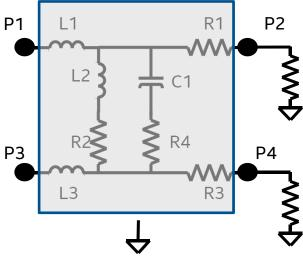
- Either explicitly (by direct import)...
- Or through conversion from S4P using stated rules?

Is the referencing for the internal terminations appropriate for conversion to S2P?

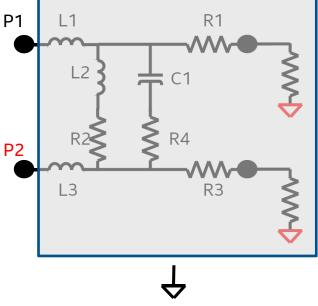


BACKUP

An Example Circuit - RX



Reference for voltage measurements

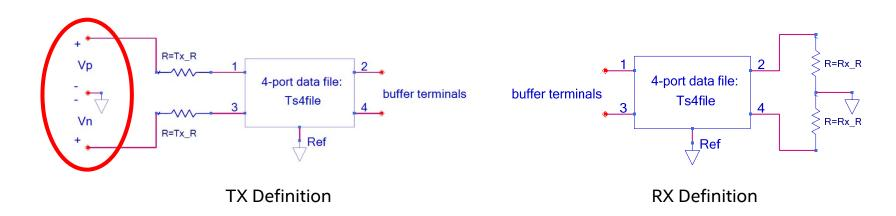


Reference for voltage measurements

Can the S4P be converted unambiguously to an S2P given the reference definition in BIRD194?



AC Analysis Makes RX and TX Identical



For AC analysis (frequency domain extraction), DC and transient voltage sources go to zero.

Therefore, the TX and RX cases become identical (excepting port assignments and TX_R vs. RX_R value differences)



